APECS® 0300 Series Actuators

Provides proportional fuel control for construction, industrial and agricultural equipment. 3.00" diameter spring-return actuator, pull or push models, three spring types available.



Features:

- Pull or push actuation (Model 0300 pull, Model 0300P push)
- Flange or base mount
- Failsafe operation using spring to return actuator to minimum fuel position
- Corrosion resistant, plated steel housing and mounting base/flange
- Precise engine speed control when used with APECS electronic controllers. (See Controllers section, pages 74-83, for ordering information.)
- Variety of mounting styles, plungers, terminations, and springs available

Order Information: Complete the following model descriptions to build your Order No.

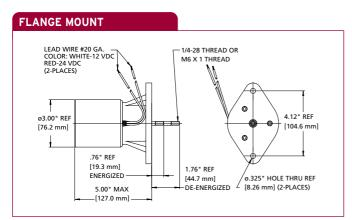
()	- ()	()	()	()	()
Model No.	Voltage	Mounting Style	Plunger Type	Termination Type	Return Spring*
0300	_12	A	2	L	S 1
Pull	12 VDC	Flange	Ext. ¼-28 thread	Lead wire	
0300P	24	E	3	C	S2
Push	24 VDC	Base	Ext. M-6 thread	Connector	
					LS3

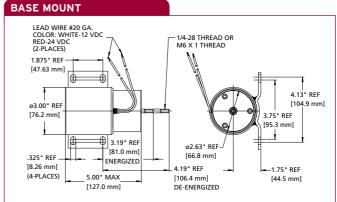
*Spring Chart

Spring Type	PART NO.	De-energized Spring Force	Energized Spring Force	Spring Rate
S1	SA-4713	4.25 lbs (18.9 N)	19.50 lbs (86.7 N)	15.25 lbs/in (0.27 kg/mm)
S2	SA-4714	1.00 lbs (4.4 N)	22.00 lbs (97.9 N)	21.00 lbs/in (0.37 kg/mm)
S3	SA-4829	2.13 lbs (9.5 N)	9.75 lbs (43.4 N)	7.62 lbs/in (0.14 kg/mm)

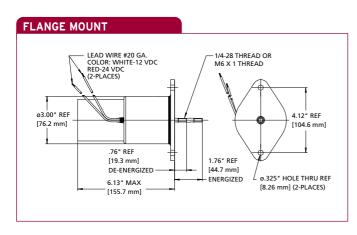
APECS® 0300 Series

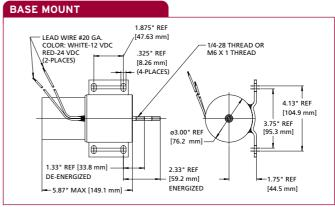
0300 / Pull Actuation





0300P / Push Actuation





Electrical Specifications:

Stroke	1.0" Maximum (25.5 mm)	
Net Force	15.0 lbs (66.7 N)	
Work Rating	1.3 ft. lbs (1.76 Nm)	
Nominal Rated Current	6.9 A (12 VDC) 3.6 A (24 VDC)	
Response Time	80 milliseconds for 10%-90% of stroke	
Resistance* (nominal)	1.72 Ohms (12 Volt) 6.57 Ohms (24 Volt)	

Mechanical Specifications:

Operating Temperature	-40°F to + 250°F (-40°C to + 121°C)	
Vibration	15 G's	
Shock	200 G's	
Weight	Approx. 6.5 lbs (3.0 kg)	

Specifications are for reference only.

^{*}At ambient temperature



WARNING: An overspeed shutdown device, independent of the APECS system, should be provided to prevent loss of engine control that may cause personal injury or equipment damage.